Toggle switches for rugged and demanding applications



5N-500-2205

DISTINCTIVE FEATURES

Sealing and locking lever options available Black finish on actuator and bushing



ELECTRICAL SPECIFICATIONS

- Max. current/voltage rating : see table below
- Initial contact resistance : 10 m Ω max.
- Insulation resistance : 1,000 $\text{M}\Omega$ min. at 500 VDC
- Dielectric strength :
 2,000 Vrms 50 Hz min. between terminals
 3,000 Vrms 50 Hz min. between terminals and frame
- Electrical life : 10,000 cycles at full load

Current/Voltage Rating				
Resistive load	6.5 A 30 VDC			
Inductive load	5 A 30 VDC			
Lamp load	3 A 30 VDC			



GENERAL SPECIFICATIONS

- Torque : 1.50 Nm (1.10 Ft.lb) max. applied to nut
- Panel thickness : 5 mm (.196) max.
- Operating temperature : -40 °C to +85 °C (-40 °F to +185 °F)

MATERIALS

- Case : diallylphthalate (DAP)
- Actuator : brass, chrome plated, black
- Bushing : brass, chrome plated, black
- Contacts : A : silver





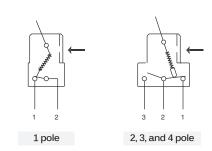


1

Toggle switches for rugged and demanding applications

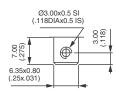


ELECTRICAL FUNCTIONS



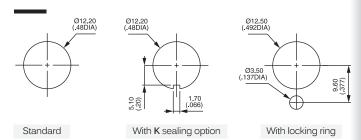


TERMINALS



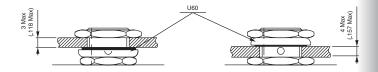


STANDARD PANEL CUT-OUT

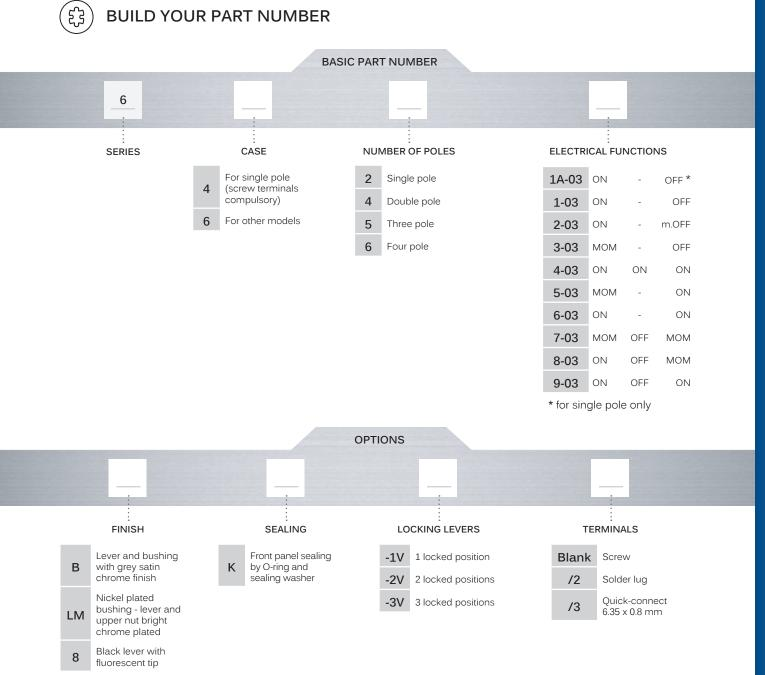




Recommended cut-out and mounting depending on panel thickness



Toggle switches for rugged and demanding applications



ABOUT THIS SERIES

On the following pages, you will find successively basic part numbers of switches and options in the same order as in above chart.

- () Notice : please note that not all combinations of above numbers are available. Refer to the following pages for further information.
- () Sealing boots are available to protect the switches against dust and water. See "Sealing Boots" section of website.
- Mounting accessories : standard hardware supplied with all models : 2 matt black nuts U41, matt black locking ring U12, zinc plated lockwasher U13. They are presented in the "Hardware" section of website.

3

APEM

Toggle switches for rugged and demanding applications

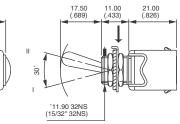
SCREW TERMINALS - SINGLE POLE



6421A-03 ΟN OFF

||

14.00 (.551) 17.50 (.689) 11.00 (.433) "11.90 32NS (15/32" 32NS)



KEYWAY

KEYWAY

SCREW TERMINALS - DOUBLE POLE



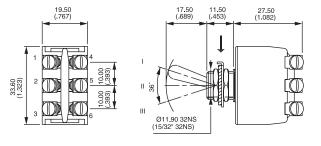
SCREW TERMINALS - THREE POLE

5 M		*	Ш	**
	6651-03	ON	-	OFF
	6652-03	ON	-	mom.OFF
	6653-03	MOM	-	OFF
	6655-03	MOM	-	ON
1 A	6656-03	ON	-	ON
	6657-03	MOM	OFF	MOM
	6658-03	ON	OFF	MOM
	6659-03	ON	OFF	ON

*(2-1) (5-4)(8-7) **(2-3) (5-6) (8-9)

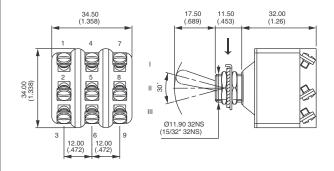
SCREW TERMINALS - FOUR POLE



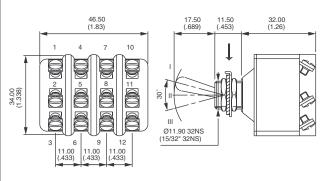


▲ Function 4 : SP in DP case, see "Technical information" on website.

KEYWAY

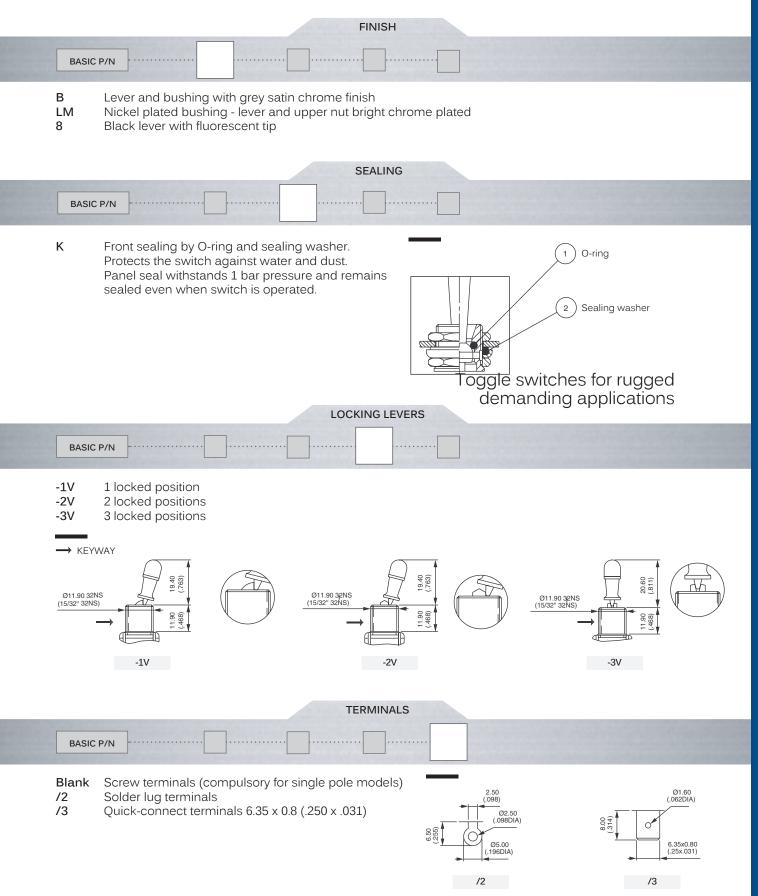


KEYWAY



▲ Function 4 : SP in DP case, see "Technical information" on website.

Toggle switches for rugged and demanding applications



APEM

Toggle switches for rugged and demanding applications

NEOPRENE PROTECTION CAPS

To be ordered separately.

Example : PROTECTION CAP U58 These caps are designed to insulate terminals against electrical short circuit.

U58For 1-pole modelsU120For 2-pole modelsU46For 3-pole modelsU47For 4-pole models

